


Ready to yo**USE**

The qPCR solution in oncology







READY TO USE

Reagents delivered in 8-well strips preloaded with a complete master mix



EASY TO USE

No need for freezing, thawing or pipetting on ice and the few remaining pipetting steps minimize the risk of errors or contamination



HIGH SENSITIVITY

Limit of detection as low as 0.5%



FLEXIBLE SAMPLE REQUIREMENT

Low DNA or RNA input from a variety of sources, including FFPE and plasma



TURNAROUND TIME

From tissue to result in less than 3 hours with only 10 minutes of hands-on time



FLEXIBLE USE

Possibility to run multiple targets all in one experiment: same thermal profile for the somatic assays and color coded reagents



AUTOMATIC DATA ANALYSIS

Import data into Easy PGX dedicated software and get results



TRANSPORT AND STORAGE AT ROOM TEMPERATURE

Complete master mix in a dry format, stable at room temperature



STANDARDS INCLUDED

Positive and negative controls included for validation of each experimental session



AUTOMATIC EVALUATION

Inhibitors or pipetting errors detected by the internal reaction control



REGULATORY

Kits have been designed, developed and validated in accordance with the Directive 98/79/EC on in vitro diagnostic medical devices



QUALITY ASSURANCE

Manufactured under ISO 13485

Easy_{PGX}® ready KRAS cat. no. RT021 (48 test, CE IVD)

MAIN FEATURES

Detection of the main mutations of exon 2 (codons 12, 13), of exon 3 (codons 59, 61) and of exon 4 (codons 117, 146) of the KRAS gene.

Each mix allows the co-amplification of one or more mutated alleles plus an endogenous control gene.

STARTING MATERIAL

DNA from fresh, frozen, formalin-fixed paraffin-embedded (FFPE) tissues and plasma*.

Easy_{PGX}® ready BRAF cat. no. RT022 (48 test, CE IVD)

MAIN FEATURES

Detection of the main mutations of codon 600 of the BRAF gene.

Each mix allows the co-amplification of one or more mutated alleles plus an endogenous control gene.

STARTING MATERIAL

DNA from fresh, frozen, formalin-fixed paraffin-embedded (FFPE) tissues and plasma*.

Easy_{PGX}® ready EGFR cat. no. RT023 (48 test, CE IVD)

MAIN FEATURES

Detection of the main mutations of exons 18, 19, 20, 21 of the EGFR gene.

Each mix allows the co-amplification of one or more mutated alleles plus an endogenous control gene.

STARTING MATERIAL

DNA from fresh, frozen, formalin-fixed paraffin-embedded (FFPE) tissues and plasma*.

Easy_{PGX}® ready NRAS cat. no. RT024 (48 test, CE IVD)

MAIN FEATURES

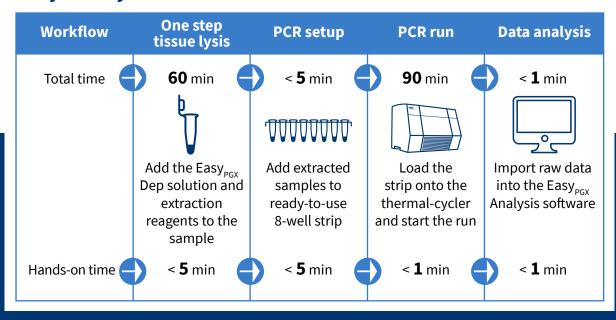
Detection of the main mutations of exon 2 (codons 12, 13), of exon 3 (codons 59, 61) and of exon 4 (codons 117, 146) of the NRAS gene.

Each mix allows the co-amplification of one or more mutated alleles plus an endogenous control gene.

STARTING MATERIAL

DNA from fresh, frozen, formalin-fixed paraffin-embedded (FFPE) tissues and plasma*.

Easy PGX system: from tissue to result in less than 3 hours



^{*} Please note that extraction from plasma is sold separately (cat.n. H8040)

Easy_{PGX}® ready ALK, ROS1, RET, MET cat. no. RT025 (48 test, CE IVD)

MAIN FEATURES

Detection of the main chromosomal translocations involving ALK, ROS1, RET and the MET exon 14 skipping.

Each mix allows the co-amplification of one or more fusions plus an endogenous control gene.

STARTING MATERIAL

RNA from fresh, frozen, formalin-fixed paraffin-embedded (FFPE) tissues and cytological samples.

Easy_{PGX}® ready UGT1A1 cat. no. RT027 (48 test, CE IVD)

MAIN FEATURES

Detection, by allelic discrimination, of the UGT1A1 gene polymorphisms UGT1A1*36 (TA)5, UGT1A1*1 (TA)6, UGT1A1*28 (TA)7 and UGT1A1*37 (TA)8, associated with the toxicity due to the treatment with Irinotecan.

Each mix allows the co-amplification of the target polymorphisms plus an endogenous control gene.

STARTING MATERIAL

DNA from whole blood.

Easy_{PGX}® ready DPYD cat. no. RT026 (48 test, CE IVD)

MAIN FEATURES

Detection, by allelic discrimination, of the DPYD gene polymorphisms DPYD*2A (IVS14+1G>A, c.1905+1G>A), DPYD*13 (c.1679T>G), DPYD D949V (c.2846A>T) and DPYD IVS10 (c.1129–5923C>G), associated with the toxicity due to the treatment with Fluoropyrimidines.

Each mix allows the co-amplification of the mutant sequence as well as the wild-type sequence.

STARTING MATERIAL

DNA from whole blood.

Easy_{PGX}® ready THYROID cat. no. RT028 (48 test, CE IVD)

MAIN FEATURES

Detection of the main mutations of exon 2 (codons 12,13), of exon 3 (codon 61) of the KRAS, NRAS, HRAS genes and of the codons 600 and 601 of the BRAF gene.

Each mix allows the co-amplification of one or more mutated alleles plus an endogenous control gene.

STARTING MATERIAL

DNA from fresh, frozen, formalin-fixed paraffinembedded (FFPE) tissues, and cytological samples.

Color coded: multiple targets in one run



Easy_{PGX}® ready FL-DNA cat. no. RT029 (48 test, CE IVD)

MAIN FEATURES

Absolute quantitative detection of Fluorescence Long DNA from faecal specimens.

Each mix allows the co-amplification of the target DNA (APC and TP53) plus an exogenous control gene.

STARTING MATERIAL

DNA from faecal specimens.

Easy_{PGX}® ready EGFR PLUS cat. no. RT030 (48 test, CE IVD)

MAIN FEATURES

Detection of T790M and C797S (c.2389 T>A, c.2390 G>C) of the EGFR gene.

Each mix allows the co-amplification of one or more mutated alleles plus an endogenous control gene.

STARTING MATERIAL

DNA from fresh, frozen, formalin-fixed paraffin-embedded (FFPE) tissues and plasma*.

Easy_{PGX}® ready IDH 1-2 cat. no. RT031 (48 test, CE IVD)

MAIN FEATURES

Detection of the main mutations of IDH1 gene (codons 105 and 132) and IDH2 gene (codons 140 and 172).

Each mix allows the co-amplification of one or more mutated alleles plus an endogenous control gene.

STARTING MATERIAL

DNA from fresh, frozen, formalin-fixed paraffin-embedded (FFPE) tissues, peripheral whole blood and bone marrow.

Easy_{PGX}® ready THYROID FUSION cat. no. RT032 (48 test, CE IVD)

MAIN FEATURES

Detection of the chromosomal translocations involving RET/PTC1: CCDC6-RET; RET/PTC2: PRKAR1A-RET; RET/PTC3: NCOA4-RET and PAX8/PPARG.

Each mix allows the co-amplification of one or more fusions plus an endogenous control gene.

STARTING MATERIAL

RNA from fresh, frozen, formalin-fixed paraffinembedded (FFPE) tissues and cytological samples.

Reagents delivered in 8-well strips preloaded with a complete master mix



^{*} Please note that extraction from plasma is sold separately (cat.n. H8040)

Easy_{PGX}® ready MSI <u>cat. no. RT033</u> (48 test, CE IVD)

MAIN FEATURES

Detection of 8 mononucleotide "quasi - monomorphic" markers: BAT-25, BAT-26, NR-21, NR-22, NR-24, NR-27, CAT-25 and MONO-27 by Real Time PCR and subsequent analysis of the targets based on the denaturation profile. The test allows, accurately and with reduced "hands-on time", to detect the microsatellite instability in tumor samples.

STARTING MATERIAL

DNA from fresh, frozen, formalin-fixed paraffin-embedded (FFPE) tissue. Comparison with normal tissue or blood is not necessary for the analysis of results.

Easy_{PGX}® ready NTRK FUSION cat. no. RT035 (48 test, CE IVD)

MAIN FEATURES

Detection of the main fusion variants of the NTRK1, NTRK2 and NTRK3 genes.

Each mix allows the co-amplification of one or more fusions plus an endogenous control gene.

STARTING MATERIAL

RNA from fresh, frozen, formalin-fixed paraffin-embedded (FFPE) tissues and cytological samples.

Easy_{pgx}® ready HPV cat. no. RT034 (48 test, CE IVD)

MAIN FEATURES

Identification of 14 High Risk genotypes (16, 18, 31, 33, 35, 39, 45, 51, 52, 56, 58, 59, 66 and 68) of Human Papilloma Virus (HPV) by amplifying the E6 and E7 oncogenes. Each mix allows the co-amplification of the genotype-specific HPV targets plus an endogenous control gene.

STARTING MATERIAL

DNA from cervical swabs and formalin-fixed paraffin-embedded (FFPE) tissue.

Easy_{PGX}® ready PIK3CA cat. no. RT036 (48 test, CE IVD)

MAIN FEATURES

Detection of the main mutations of codons 345, 420, 542, 545, 546 1047 and 1049 of the PIK3CA gene. Each mix allows the co-amplification of one or more mutated alleles plus an endogenous control gene.

STARTING MATERIAL

DNA from fresh, frozen, formalin-fixed paraffin-embedded (FFPE) tissues and plasma*.

EasyPGX instrumental system



^{*} Please note that extraction from plasma is sold separately (cat.n. H8040)

Helix® Circulating Nucleic Acid cat. no. H8040 (50 test, CE IVD)

MAIN FEATURES

The kit allows the manual extraction of circulating free DNA (cfDNA) from plasma. The kit Helix® Circulating Nucleic Acid, in association with the kit EasyPGX® ready EGFR, enables the mutational analysis of EGFR gene in the circulating tumour DNA (liquid biopsy) when the tumour tissue is not evaluable, according to the EMA/129677/2014 recommendations of September 25th 2014. DNA capture by

silica membrane and vacuum-based system. The system to concentrate the final eluate up to 3 times is included in the kit.

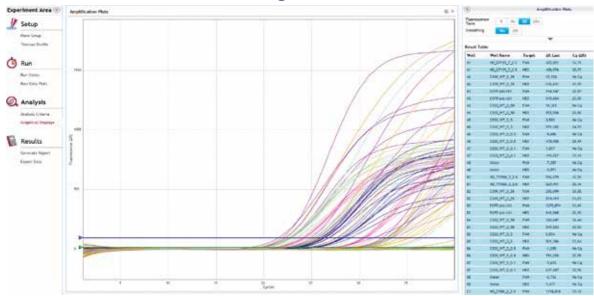
STARTING MATERIAL

1-5 ml of fresh or frozen plasma.


TURN AROUND TIME

3 hours.

Real time reaction monitoring



Automatic data analysis software



Colorectal Cancer



Cat. no. Description

RT021 EasyPGX ready KRAS
RT022 EasyPGX ready BRAF
RT024 EasyPGX ready NRAS
RT033 EasyPGX ready MSI
RT036 EasyPGX ready PIK3CA
RT035 EasyPGX ready NTRK Fusion
RT029 EasyPGX ready FL-DNA

Lung Cancer



Cat. no. Description

RT035

RT023 EasyPGX ready EGFR
RT025 EasyPGX ready ALK, ROS1,
RET, MET
RT021 EasyPGX ready KRAS
RT030 EasyPGX ready EGFR Plus

EasyPGX ready NTRK Fusion

Melanoma



Cat. no. Description

RT022 EasyPGX ready BRAF RT024 EasyPGX ready NRAS RT035 EasyPGX ready NTRK Fusion

Thyroid Cancer



Cat. no. Description

RT028 EasyPGX ready THYROID RT032 EasyPGX ready THYROID

Fusion

RT035 EasyPGX ready NTRK Fusion

Cervical Cancer



Cat. no. Description

RT034 EasyPGX ready HPV RT035 EasyPGX ready NTRK Fusion

Breast Cancer



Cat. no. Description

RT036 EasyPGX ready PIK3CA RT035 EasyPGX ready NTRK Fusion

Glioblastoma



Cat. no. Description

RT031 EasyPGX ready IDH1-2 RT035 EasyPGX ready NTRK Fusion

Genotyping Assays



Cat. no. Description

RT026 EasyPGX ready DPYD RT027 EasyPGX ready UGT1A1

Liquid Biopsy Assays



Cat. no. Description RT021 EasyPGX ready KRAS

RT022 EasyPGX ready BRAF RT023 EasyPGX ready EGFR RT024 EasyPGX ready NRAS RT030 EasyPGX ready EGFR Plus RT036 EasyPGX ready PIK3CA

System ordering information

| Catalog number | | Product description | Picture |
|----------------|---------|---|---------|
| RT800-96 | (€ IVD | Easy _{PGX} qPCR instrument 96 | |
| RT800-SW | (€ IVD | Easy _{pgx} analysis software | |
| RT801 | (€ IVD | Easy _{pgx} dry block | |
| RT802 | (€ IVD | Easy _{PGX} centrifuge/vortex 1.5 ml | |
| RT803 | (€ IVD | Easy _{PGX} centrifuge/vortex 8-well strips | |

Kit ordering information

| Catalog number | | Product description | Picture | |
|----------------|---------|--|---------------|--|
| RT021 | (E IVD | Easy _{PGX} ready KRAS (48 test) | Green | |
| RT022 | C € IVD | Easy _{PGX} ready BRAF (48 test) | Purple | |
| RT023 | C € IVD | Easy _{PGX} ready EGFR (48 test) | White | |
| RT024 | C € IVD | Easy _{PGX} ready NRAS (48 test) | Blue | |
| RT025 | C € IVD | Easy _{PGX} ready ALK ROS1 RET MET (48 test) | Purple | |
| RT026 | (€ IVD | Easy _{PGX} ready DPYD (48 test) | Purple | |
| RT027 | C € IVD | Easy _{PGX} ready UGT1A1 (48 test) | Clear | |
| RT028 | C € IVD | Easy _{PGX} ready THYROID (48 test) | Black | |
| RT029 | (€ IVD | Easy _{PGX} ready FL-DNA (48 test) | White | |
| RT030 | (€ IVD | Easy _{PGX} ready EGFR Plus (48 test) | Red | |
| RT031 | (€ IVD | Easy _{PGX} ready IDH1-2 (48 test) | Clear | |
| RT032 | C € IVD | Easy _{PGX} ready THYROID Fusion (48 test) | White | |
| RT033 | C € IVD | Easy _{PGX} ready MSI (48 test) | Green / Black | |
| RT034 | C € IVD | Easy _{PGX} ready HPV (48 test) | White | |
| RT035 | C € IVD | Easy _{PGX} ready NTRK Fusion (48 test) | Blue | |
| RT036 | (€ IVD | Easy _{PGX} ready PIK3CA (48 test) | Red | |

For information please contact:

diatech pharmacogenetics

Diatech Pharmacogenetics srl

Via Ignazio Silone 1b - 60035 Jesi (An) Italy Telefono +39 0731 213 243 export@diatechpgx.com www.diatechpharmacogenetics.com